7/15 Series Ice and Water Dispenser Packing - All Models

Instructions

Description

If you experience any problems during the packing of your Follett machine, please call Follett Technical Service toll-free at (877) 612-5086 for assistance.

1. Lay machine on side.

Fig. 1

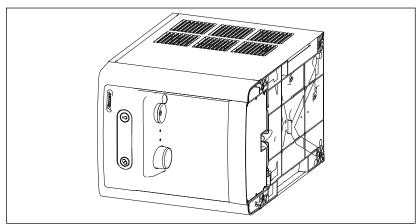
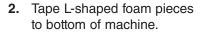


Fig. 2 - Countertop models only



Note: Undercounter machines require three pieces of foam **(Fig. 3)**.

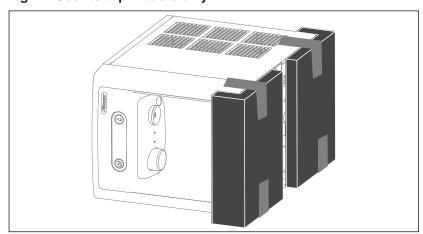
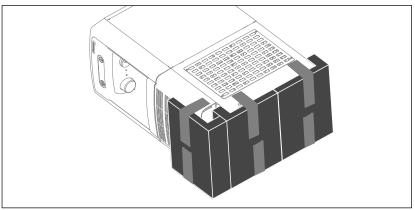
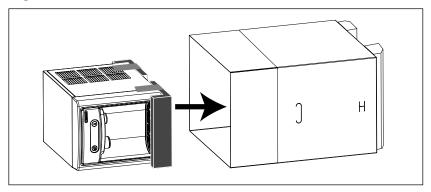


Fig. 3 - Undercounter models only



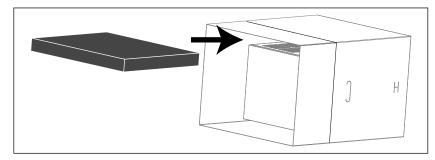
3. Slide machine into the box.

Fig. 4



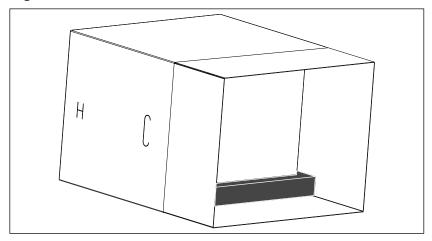
4. Insert one flat piece between machine and side of box.

Fig. 5



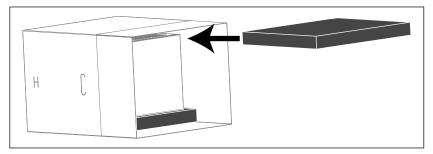
5. Carefully roll machine/box onto other side.

Fig. 6



6. Place second flat piece between machine and side of box.

Fig. 7



7. Carefully place machine/box in upright position.

Fig. 8




Fig. 9

8. Place remaining two
L-shaped pieces on top of
machine, between the two
flat pieces.

Note: The long edge of the L-shaped pieces rest on top of the machine.

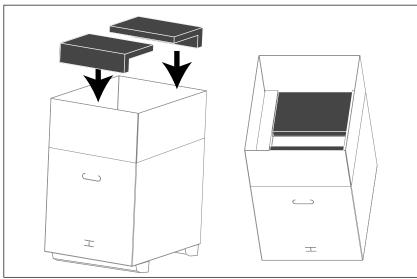
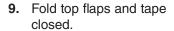
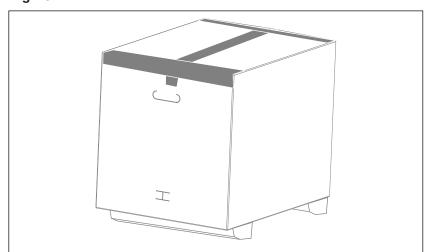


Fig. 10





Follett is a registered trademark of Follett Corporation, registered in US.

Innovative solutions, inspired by ice